

A-712 Series, Rated up to 600 Amps, 28 Vdc

Product Facts

- SPST NO, Double break
- **■** Gasket sealed
- Meets requirements of MIL-PRF-6106



See Part Number Listing on Last Page

Performance Data

Electrical Characteristics Contact Arrangement —

SPST NO, Double Break

Rated Operating Voltage —

Resistive Rating — 600 Amps

General Characteristics

Temperature Range — -55°C to +71°C

Operating Cycles (Life) at Rated Resistive Load — 50,000 cycles

Operating Cycles (Life)

Mechanical — 100,000 cycles

Dielectric Strength -

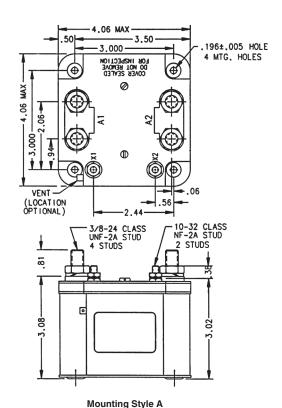
All Circuits to Ground — 1,250 Vrms Circuit to Circuit — 1,250 Vrms Coil to Ground and Aux. Contacts — 1,000 Vrms

Weight, Max. — 3.00 lbs - 3 lbs 7 oz.

Coil Characteristics

Duty Cycle — Continuous or Intermittent

Operating Voltage, Max. — 29 Vdc Coil Voltage, Nom. — 24-28 Vdc Pickup Voltage, Max. — 18 Vdc Dropout Voltage — 1 to 5 Vdc Coil Current, Hold, Max. — 0.6 Amp

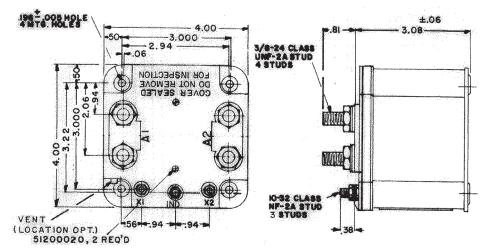


For factory-direct application assistance, phone 419-521-9500 or fax 419-526-2749.

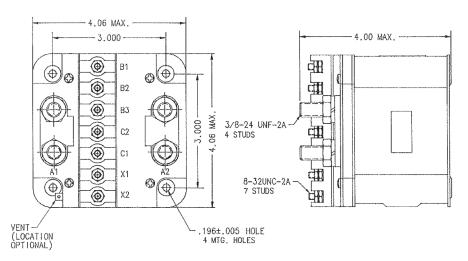
Catalog 5-1773450-5



A-712 Series, Rated up to 600 Amps, 28 Vdc (Continued)

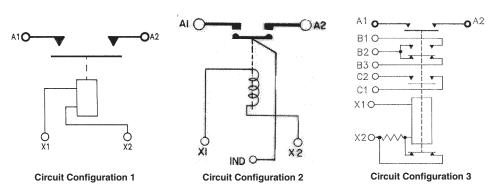


Mounting Style B



Mounting Style C

Circuit Configurations (Consult factory for other available circuit configurations)



HARTMAN Part Number	Construction Type	Mounting Style		Circuit Config.	TE Part Number
A-712AB	Gasket/Vented	Α	Continuous	1	2-1616058-3
A-712AF	Gasket/Vented	Α	Intermittent	1	2-1616058-4
A-712J	Gasket/Vented	В	Continuous	2	2-1616058-6
A-712W	Gasket/Vented	С	Continuous, Economizing	3	6-1616032-3

For factory-direct application assistance, phone 419-521-9500 or fax 419-526-2749.

For additional support numbers

please visit www.te.com

to change.